## SYM JUMBO WT

"<u>Design right</u>" pending

> Wastewater Treatment

(much better than)

SME

## Signature

STILJUMBOWT 45°

Available to set on your existing ultra-microtome
 Lead to achievement of advanced serial section

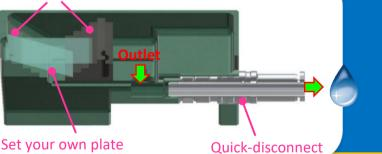
3. Highly cost-effective knife

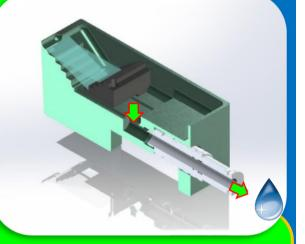
Fulfilling

**Product** 

from Japan

Steps: arrange palate's angle as you like





## Function


A. Handy drain adjustment mechanism
B. Mountable your own plate(s) \*any Length x Width x Thickness
C. Adjustable pickup angle whatever floats your boat

	Plate angle	Drain system	Cost	Collection	w/ Existing unit
SYNTEK JUMBO WT	Very Good: 🔘	Good : O	Very Good: 🔘	Very Good: 🔘	Very Good:〇
Leica ARTOS 3D	ок : О	Very Good: 🔘	No Good:×	Very Good: 🔘	No Good:×
DiATOME Ultra ATS	No Good:×	ОК : ∆	ОК : ∆	No Good:×	Very Good: 🔘

## How useful & comfort JUMBO WT is ?



Set a drain hose into a body.
 It is very simple and easy feature.
 Just push and insert a nozzle.



 Set it on your ultra-microtome.
 It is a same way as other knives.
 It may better to set jig(black one) for supporting your mount.



 Put a prepared slide(mount), glass slide, silicon wafer, or so.
 \*You can set your own plate!



 Pour water up to half on a boat.
 \*This is a preparation for releasing the air in a hose.



**5** Unwater and remove all air.




**6** Fill up another water for your sectioning position.



**7** Start sectioning as per normal.



 When you finished sectioning, begin discharging water.
 \*Turn a wheel little by little.



• You see water level is getting lower gradually after the water is out.



Once you turn a wheel strong, pumping out speed will be fast. \*Up to you to control the drain.



**1** Draining is done.



Remove the nozzle by 1 push. It is a real quick-release unit.



All knives are made in Japan SYNTEK CO., LTD. info@syntek.co.jp Website: www.syntek.co.jp/en